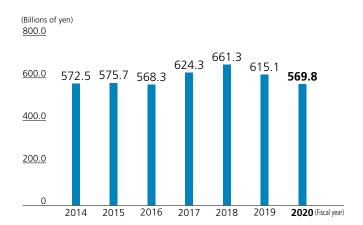
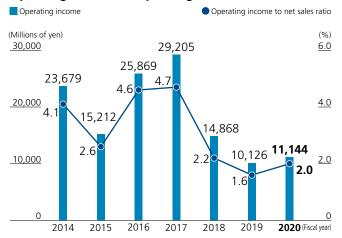
Consolidated financial results

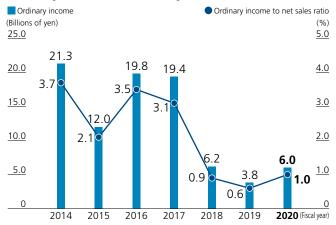
Net sales



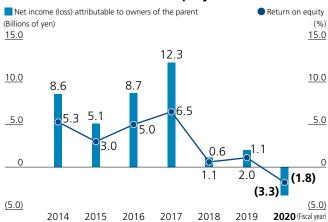
Operating income and operating income to net sales ratio



Ordinary income and ordinary income to net sales ratio



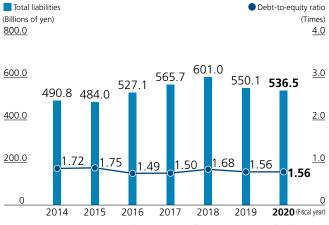
Net income and return on equity



Return on invested capital



Total liabilities and debt-to-equity ratio



Note: Subordinated loans were excluded from calculations of the debt-to-equity ratio from fiscal 2016

Non-financial results

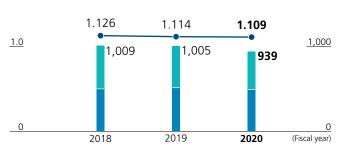
CO₂ emissions

 CO₂ emissions per ton of products manufactured
 (Tons of CO₂ per ton of products)
 2.0 Emissions from burning fuel (Scope 1)

Emissions from power generation (Scope 2)

(Thousands of tons of CO₂ per year)

2,000

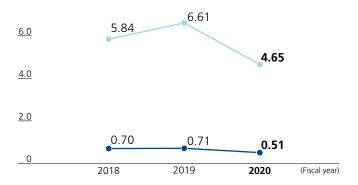


Note: Results for the past three years only are shown because data collection procedures were changed

Workplace accidents in Japan

Workplace accidents requiring employees to take time off work
 Workplace accidents resulting in injury or death

(Frequency per million work hours) 8.0



Customer complaints





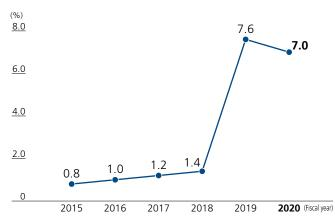
Note: The figures show the percentage of customer complaints compared with the base year of fiscal 2014

Number of group companies formally pledging to uphold the Group Code of Conduct



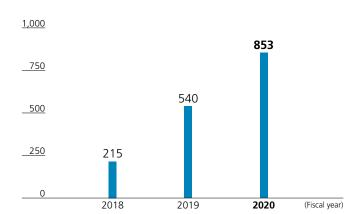
Note: In fiscal 2019, the total number of group companies decreased from 73 to 65 due to the sell-off of businesses

Ratio of female managers



Note: Figures between fiscal 2015 and 2018 are for companies in Japan; figures from fiscal 2019 are for group companies worldwide

Number of people receiving support for education



Overview of Results by Business Segment

FY2020 segment sales and percent of net sales FY2020 segment income (loss) and percent of operating income Automotive body sheet Cans and bottle caps **Rolled Aluminum Products Business** Segment ■ Flat-rolled aluminum business ■ Extrusion business 74.3% 104% Thick plate for LNG carrier Automotive heat exchanger tanks materials and tubing ■ Aluminum foil business ■ Casting and forging business ¥477.8 billion ¥17.2 billion Turbocharger compressor Current collector foil for wheels lithium-ion secondary battery electrodes Precision-machined Components and **Related Businesses** Automobile bumper Parabolic antenna materials assemblies Segment ■ Automotive Parts Business 25.7% ■ Precision-machined components business ¥165.1 billion (¥0.6 billion) Honeycomb panels Large aluminum tank panels

Note: Segment sales totals include inter-segment sales and transfers. Segment income totals are before inter-segment adjustments.

Overview of Results by Geographical Segment

Segment	Production capacity of main plants and operators	FY2020 segment sales and percent of net sales	Property, plant and equipment and percent of the consolidated total as of March 31, 2021
Japan	Nagoya Works Annual production capacity 290,000 tons Fukui Works Annual production capacity 300,000 tons Fukaya Works Annual production capacity 50,000 tons	50.4% ¥287.3 billion	48.5% ¥172.5 billion
USA	 Tri-Arrows Aluminum Inc. Annual production capacity 450,000 tons UACJ Automotive Whitehall Industries, Inc. 	28.7% ¥163.6 billion	23.2% ¥82.6 billion
Asia and Other Regions	• UACJ (Thailand) Co., Ltd. Annual production capacity 320,000 tons	20.8% ¥118.7 billion	28.3% ¥100.5 billion